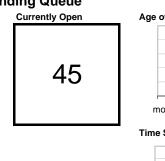
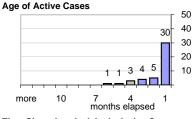
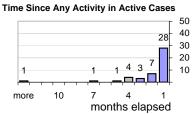
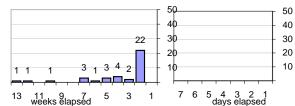
Stop-IT Q

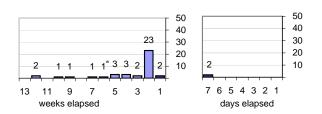
Creating Cases Cases Created Per Day Created Last Week Average **Total Last Week** Month so far 12/4/2006 0.00 0 last week 0 opened 32 opened 10 6 weeks 2.53 2 closed 11 closed 10 6 months 1.61 0 Cases Created Per Week, last six months Pending Queue over the last 6 months 50 50 40 40 **Closing Cases** ■ Created 30 30 7 or more days 20 10 1 to 7 days 10 0 7/3 9/11 11/20 8/7 10/16 < 24 hours 10/02/06 09/04/06 -10 40 个 Net effect over six months: (over the last six weeks) **Stalled Cases** 494 age of oldest, in days gone by 174 longest in days since any activity **Pending Queue**











Complaint Types

Top 10 Complaint Types over 6 months

Spam	84
Offensive Web Page	12
Misuse of MIT mail system	1
Forged Email	1
non-complaint	3
Other	9
Abuse of printers: multiple copies	3
Abuse of Workstation	3
Commercial use	2
Spam with virus payload	-

Historical View

Relative Volume of StopIt Cases, year to year for at least five years

