# Stop-IT Q

# Creating Cases Created Last Week 4 Closing Cases

7 or more days

1 to 7 days

< 24 hours

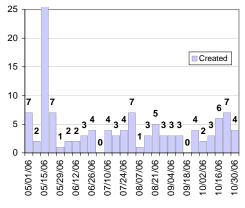
## Cases Created Per Day Average

|           | Max | erage |
|-----------|-----|-------|
| last week | 2   | 1.33  |
| 6 weeks   | 5   | 1.63  |
| 6 months  | 43  | 2.57  |

# Pending Cases as of

| Total Last Week | Month so far | 11/6/200 |
|-----------------|--------------|----------|
| 4 opened        | 2 opened     |          |
| 4 closed        | 11 closed    |          |

# Cases Created Per Week, last six months



Pending Queue over the last 6 months



Net effect over six months:

13 个

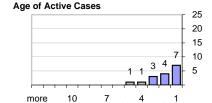
### **Stalled Cases**

466 age of oldest, in days gone by 146 longest in days since any activity

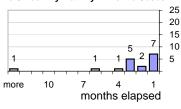
# **Pending Queue**

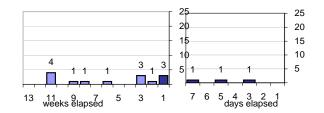


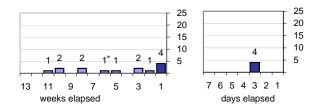
(over the last six weeks)











# **Complaint Types**

Top 10 Complaint Types over 6 months

| Spam                               | 76 |
|------------------------------------|----|
| Offensive Web Page                 | 11 |
| Misuse of MIT mail system          | 1  |
| Forged Email                       | 1  |
| non-complaint                      | 3  |
| Other                              | 9  |
| Abuse of printers: multiple copies | 3  |
| Abuse of Workstation               | 2  |
| Commercial use                     | 2  |
| Spam with virus payload            | -  |

### **Historical View**

### Relative Volume of Stoplt Cases, year to year for at least five years

