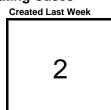
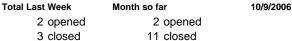
# Stop-IT Q

## **Creating Cases**



#### **Cases Created Per Day**

Average	Max
1.00	1 last week
1.15	2 6 weeks
2.51	43 6 months



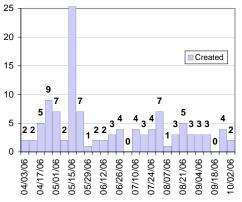
# **Closing Cases**





(over the last six weeks)

Cases Created Per Week, last six months



Pending Queue over the last 6 months



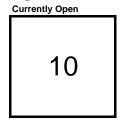
Net effect over six months:

8 个

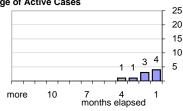
### **Stalled Cases**

438 age of oldest, in days gone by 118 longest in days since any activity

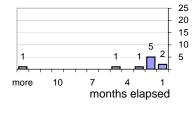
# **Pending Queue**



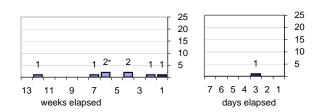
Age of Active Cases



**Time Since Any Activity in Active Cases** 



25 20 20 15 10 5 5 11 9 7 weeks elapsed



# **Complaint Types**

Top 10 Complaint Types over 6 months

Offensive Web Page 11 Misuse of MIT mail system 1 Forged Email 1 non-complaint 3 Other 9 Abuse of printers: multiple copies 3
Forged Email 1 non-complaint 3 Other 9
non-complaint 3 Other 9
Other 9
0.1101
Abuse of printers: multiple copies 3
Abuse of Workstation 2
Commercial use 2
Spam with virus payload -

## **Historical View**

Relative Volume of StopIt Cases, year to year for at least five years



2005

Dec

Nov